
# DIESEL WESTERBEKE



# A light, compact engine for the small boat owner...



7A One Marine Diesel Engine

# Lightwieght and Compact

The Westerbeke 7A One provides 6.4 horsepower at 3000-rpm and is the most compact Westerbeke propulsion engine yet introduced. This one-cylinder engine is designed for the small boat owner who is severely limited in available installation space and allowable weight.

#### Reliable


The 7A One is designed with reliability in mind. Not only will it bring you back to port when the wind is light, but it will also provide assistance when your battery is low. A simple hand crank is supplied with this engine for manual cranking. The 7A One is engineered to provide an engine that is as simple as possible to provide durability and, above all, reliability year after year.

# Easy Operation and Maintenance

The 7A One is easy to operate with a simple start/stop key switch and has no fresh water cooling system to maintain. This engine also has a fuel strainer so filters are not necessary.

## The Name You Can Trust

The presence of Westerbeke in over 65 countries around the world provides customers with easy access to parts, service and technical support worldwide. Established in 1937, Westerbeke is committed to providing its customers with quality products and unequaled after sales support.



7A One Marine Diesel Engine

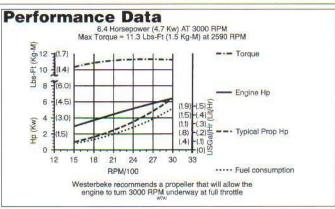
### **Dimensions**

Length 22.5" (571.5 mm)
Width 16.3" (414.0 mm)
Height 17.1" (434.3 mm)
Weight 151 lbs. (68.5 kilos)

#### Standard Features

- Engine start/stop with indicating light and hour meter pre-wired to plug-in connector
- Low oil pressure/high water temperature alarm
- Circuit breaker protected electrical system
- Self-bleeding fuel system
- 12 Volt, 30 Amp alternator
- Full flow internal oil strainer
- Throttle, stop, and shift control brackets
- Gear-driven raw water pump
- Short profile marine gear with 2.05:1 reduction
- Glow plug cold starting aid
- Engine matched four-point, fail-safe, adjustable mounts
- Tuned air intake silencer
- Operators' manual and parts list
- EPA certified





Specifications		
Number of cylinders	1 cylinder, vertical	
Cycles	4 Cycle	
Displacement	17.68 cu. in. (,29 liter)	
Bore and stroke	3.23" x 2.17" (82 mm x 55 mm)	
Compression ratio	20:1	
Maximum angle of installation	Not to exceed 10°	
Maximum angle of rotation	Not to exceed 15°	
Crankshaft, direction of rotation	Counterclockwise as viewed from flywheel end	
Propeller shaft, direction of rotation	Right hand - std. trans.	
Dry weight	151 lbs (68.5 kilos)	
Combustion system	Swirl type	
Aspiration	Naturally aspirated	
Lubrication system	Forced lubrication by gear pump	
Starting aid	Manual start with automatic decompression	
Engine stop	Manual type	
Fuel injection pump	Bosch type	
Governor	Centrifugal type	
Injectors	Direct injection	
Fuel filter	Primary	
Lube oil filter	Full flow, internal strainer	
Lubricant capacity	1.3 quarts (1.25 liters)	

Specifications (co	nt.)
Fuel transfer pump	Mechanical
Fuel supply and return piping	1/4" ID (6.35 mm) minimum
	5/16" ID (7.94 mm) maximum
Starting motor	12 volt, solenoid, actuated
Battery charging alternator	30 ampere (12 volts)
Cold cranking amps	70 amps at 71 degrees F
Alternator/regulator	Automatic, solid state built-in
Electrical system	12 volts DC, negative ground

Construction	on – Engine Components	
Cylinder head	Cast Iron	
Cylinder block	Steel	
Crankshaft	Forged crankshaft, 2 main bearings	
Valves	Overhead valves, rotating type	
Fuel System	Self bleeding	
Intake system	Tuned intake silencer for maximum noise reduction	
Cooling system	Raw water-cooled	
Exhaust manifold	Cast aluminum, raw water-cooled with	

Standard Equipment	
Standard gear ratio	2.05:1
Mounting centers	12.6"
Flexible mounts	Fail-safe rubber type
Battery charging alternator	30 ampere (12 volts)
Control brackets	For all control attachments
Prewired Engine	
Gear-driven raw water pump	
Oil fill	Тор
Circuit breaker protected electrical system	
Operator's Manual and Parts List	

Optional Equipment

Muffler
Anti-siphon

"A" on board spare parts kit "B" on board spare parts kits

